

ALCONPAT Journal



www.revistaalconpat.org eISSN 2007-6835

Journal of the Latin-American Association of Quality Control, Pathology and Recovery of Construction

Water content modifies the structural development of sodium metasilicate-activated slag binders

S. A. Bernal¹, R. San Nicolas², J. S. J. van Deventer^{3,4}, J. L. Provis¹

Article information DOI:

<u>http://dx.doi.org/10.21041/ra.v</u> <u>5i1.75</u>

Article received on october 11th 2014, reviewed under publishing policies of ALCONPAT Journal and accepted on december 9th 2015. Any discussion, including authors reply, will be published on the third number of 2015 if received before closing the second number of 2015.

© 2015 ALCONPAT Internacional

Legal Information ALCONPAT Journal, year 5, No. 1,

January-April 2015, is a quarterly publication of the Latinamerican Association of quality control, pathology and recovery of construction-International, A.C.; Km. 6, Antigua carretera a Progreso, Mérida, Yucatán, C.P. 97310, Tel.5219997385893, alconpat.int@gmail.com, Website: www.alconpat.org
Editor: Dr. Pedro Castro Borges.
Reservation of rights to exclusive use

Editor: Dr. Pedro Castro Borges.
Reservation of rights to exclusive use
No.04-2013-011717330300-203, eISSN
2007-6835, both awarded by the National
Institute of Copyright. Responsible for the
latest update on this number, ALCONPAT
Informatics Unit, Eng. Elizabeth
Maldonado Sabido, Km. 6, Antigua
carretera a Progreso, Mérida Yucatán,
C.P. 97310, publication date: January
30th, 2015.

The views expressed by the authors do not necessarily reflect the views of the publisher. The total or partial reproduction of the contents and images of the publication without prior permission from ALCONPAT International is forbidden.

ABSTRACT

The effect of modifying the water content of an alkali-activated slag binder was assessed, in terms of the kinetics of reaction and the structural development of the material. There is not a systematic correlation between the water content of the mix and the rate of reaction, indicating that there is an optimal value that favours dissolution of the slag and precipitation of reaction products. A higher water content reduced the crystallinity and density of the reaction products, especially at advanced age. Small changes in the water content can have a significant impact on the compressive strength development of alkali-silicate activated slag mortars, suggesting that when producing materials based on alkali-activated binders, it is essential to carefully control the water content.

Keywords: alkali-activated slag; water content; calorimetry; X-ray diffraction.

RESUMEN

Se evaluó el efecto de modificar el contenido de agua en un cemento de escoria activada alcalinamente, en términos de la cinética de reacción y su desarrollo estructural. No hay una correlación sistemática entre el contenido de agua y la velocidad de reacción, indicativo que hay un valor óptimo que favorece la disolución de la escoria y la precipitación de productos de reacción. Un contenido de agua elevado redujo la cristalinidad y densidad de los productos de reacción, especialmente a edades avanzadas. Cambios menores en el contenido de agua pueden impactar el desarrollo de la resistencia a la compresión de morteros de escoria activada alcalinamente, lo que sugiere que cuando se producen materiales con cementantes de activación alcalina, es esencial controlar los contenidos de agua en la mezcla.

Palabras clave: escoria activada alcalinamente; contenido de agua; calorimetría; difracción de rayos X.

RESUMO

Foi avaliado o efeito de modificar o conteúdo de água em um cimento de escória atividade de forma alcalina, em termos de cinética da reação e seu desenvolvimento estrutural. Não existe uma correlação sistemática entre o teor de água e a velocidade de reação, o que indica que há um valor óptimo que favorece a dissolução da escória e a precipitação de produtos de reação. Um elevado teor de água reduz a cristalinidade e densidade dos produtos da reação, especialmente em idades mais avançadas. Pequenas mudanças no conteúdo de água podem ter impacto no desenvolvimento de resistência à compressão de argamassas de escória ativadas, sugerindo que quando são produzidos os materiais cimentícios com ativação alcalina, é essencial controlar o teor de água da mistura.

Palavras-chave: escória ativada; teor de água; calorimetria; difração de raios-X.

Corresponding author: Susan Bernal (s.bernal@sheffield.ac.uk)

¹Department of Materials Science & Engineering, The University of Sheffield, Sheffield S1 3JD, United Kingdom

²Department of Infrastructure Engineering, University of Melbourne, Victoria 3010, Australia

³Department of Chemical and Biomolecular Engineering, University of Melbourne, Victoria 3010, Australia

⁴Zeobond Pty Ltd, P.O. Box 23450, Docklands, Victoria 8012, Australia

1. INTRODUCTION

Alkali-activation of industrial by-products such as blast furnace slag, derived from the iron making industry, and fly ashes derived from the coal combustion process in thermoelectric stations, has been the object of much study over the past century (Provis and Bernal, 2014, Provis and van Deventer, 2014). These materials are produced via a chemical reaction between an aluminosilicate precursor and an alkaline activator, forming a hardened solid. When properly formulated and cured, alkali-activated slag binders can develop advantageous properties such as high mechanical strength, low permeability, and high resistance to aggressive environments (Shi et al., 2011, Bernal and Provis, 2014); however, it has been identified that these properties vary significantly from study to study, which is mainly associated with the differences in chemistry between raw materials from different sources, the dose and type of the alkaline activator used, and the curing conditions, among other factors that can significantly affect the reactivity of the precursors and the phase assemblage of the hardened cements (Provis, 2014).

Most studies in this area have been focused on the optimisation of the activation conditions for a specific precursor, and selection of an alkaline activator, in order to obtain the best possible outcomes in terms of strength and durability. Little detailed attention has been given to the potential effect on the chemistry and mineralogy of the binder when varying the water content of the mix. Water content is a relevant factor when scaling up the production of these materials, as this parameter is often described to be fixed at a value which gives acceptable workability of the fresh mix, with less consideration of the impact of the water content on physicochemical properties of the hardened binder. Workability of mortars and concretes is one of the main criteria defining the possibility of large-scale utilisation of any type of binder, and is usually controlled by manipulation of the content of mix water.

In alkali-activated binders, the role of water differs from that which is known for Portland cement, as the reaction is not driven solely by a hydration mechanism. Instead, the alkali activating solution promotes the dissolution and consequent polycondensation of reaction products, leading to the hardening of these binders (Provis and Bernal, 2014). The content of water in the system modifies the concentration of the alkali activator, which can potentially affect the type and structure of the reaction products formed, as well as the rates at which the key chemical reaction steps proceed (Provis and van Deventer, 2007). Consequently, materials formulated with different water contents can develop different mechanical and transport properties, for a given type and concentration of alkali activator, which can significantly affect the long-term performance of these materials (Ismail et al., 2011).

It has been reported (Wang et al., 1994) that, similar to the case for Portland cement, an increased content of water leads to a reduced mechanical strength in alkali-activated slag binders. An increase in the liquid (activating solution)/slag ratio results in higher alkali concentrations as more of the alkaline component is introduced into the system, and simultaneously leads to an increase in permeability, as more water is also present (Wang et al., 1994). Thus, a good balance between activating solution and slag content needs to be found in order to favour high early strength, good mechanical strength at later ages and reduced permeability, by controlling the microstructural features of the binders produced. However, the reduction of water content in the activator can also cause an increased viscosity in the fresh paste, which may be problematic in terms of the rheology of a mortar or concrete product (Provis and Bernal, 2014).

Ruiz-Santaquiteria et al. (Ruiz-Santaquiteria et al., 2012) evaluated the effect of the alkali activator/binder ratio on the activation of fly ash and a clay-type precursor, and identified that the

amount of water available, along with the concentration of the alkali cation, influences the composition and structure of the reaction products formed. In that study, an increased concentration of alkalis and water in the system promoted the formation of poorly polymerised species, and hindered polymerisation of the reaction products. This elucidates that in addition to its well-known role in creating extra pore volume in a hardened binder, the water content of an alkali-activated material will also modify the durability and local structural properties of these binders. This will further influence the durability performance, both through having a significant impact in the microstructure of alkali-activated binders, and also at a chemical level.

In this study an alkali metasilicate activated slag, dosed with a constant content of activator and varying water/binder ratios, was evaluated. Isothermal calorimetry and X-ray diffraction results, and microscopic examination of the binders, show differences in the binder chemistry as a function of water content and curing duration, and this also influences the compressive strength results obtained for mortars produced with similar binder formulations.

2. EXPERIMENTAL PROGRAMME

2.1. Materials and sample preparation.

As primary raw material, a granulated blast furnace slag (GBFS) was used, with oxide composition as shown in Table 1. Its specific gravity is $2800~kg/m^3$ and Blaine fineness $410\pm10~m^2/kg$, with a d_{50} of 15 μm .

Component (mass % as oxide)	GBFS
SiO_2	33.8
Al ₂ O ₃	13.7
Fe_2O_3	0.4
CaO	42.6
MgO	5.3
Na ₂ O	0.1
K ₂ O	0.4
Others	1.9
LOI	1.8

Table 1. Composition of GBFS used. LOI is loss on ignition at 1000°C

Paste samples were prepared using a blend of NaOH pellets, distilled water, and a commercial silicate (PQ Grade D) solution, to achieve a molar ratio of SiO₂/Na₂O of 1.0, an activator dose of 8 g Na₂SiO₃ per 100g of slag, and a water/binder (slag+activator) ratio of 0.40, 0.44 and 0.48. All paste specimens were cured in sealed centrifuge tubes at 23°C until testing. Mortar cubes, 50 mm in size, were used for compressive strength testing. These were formulated with a sand:binder ratio of 2.75:1, and a binder formulation matching the paste specimens.

Isothermal calorimetry experiments were conducted using a TAM Air isothermal calorimeter at a base temperature of 25 ± 0.02 °C. Fresh paste was mixed externally, weighed into an ampoule, and immediately placed in the calorimeter, and the heat flow was recorded for the first 40 h of reaction. All values of heat release rate are normalised by total weight of paste.

2.2. Tests conducted.

The hardened paste specimens were analysed after periods of up to 180 days of curing, through:

- X-ray diffraction (XRD), using a Bruker D8 Advance instrument with Cu K α radiation and a nickel filter. The tests were conducted with a step size of 0.020°, over a 20 range of 5° to 70°.
- Thermogravimetry was carried out in a Perkin Elmer Diamond instrument, using a heating rate of 10°C/min between 40°C and 1000°C.
- Environmental scanning electron microscopy (ESEM) was carried out using a FEI Quanta instrument with a 15 kV accelerating voltage and a working distance of 10 mm. Polished samples were evaluated in low vacuum mode, using a backscatter detector to avoid the need for carbon coating of the samples.
- Compressive strength testing, using an ELE International Universal Tester, at a loading rate of 1.0 kN/s for the 50 mm mortar cubes.

3. RESULTS AND DISCUSSION

3.1. Isothermal calorimetry.

In all cases, the shapes of the heat evolution curves measured by isothermal conduction calorimetry (Figure 1A) are consistent with what has been reported previously for silicateactivated slags (Fernández-Jiménez and Puertas, 1997, Shi, 1997, Bernal et al., 2014). A preinduction period (first peak) is observed during the first hours of reaction (<2.5 h), followed by a short induction period, and a high intensity acceleration and deceleration period (second peak) corresponding to the nucleation, growth and precipitation of reaction products. The content of water in the mix clearly modifies the onset time, intensity and duration of the peak assigned to the acceleration/deceleration period, so that a w/b ratio of 0.44 promotes the highest heat release over the testing time, followed by pastes formulated with w/b ratios of 0.48 and 0.40 respectively. Comparable heats of reaction (Figure 1B) are identified in the first 7 h of testing in pastes with w/b ratios of 0.40 and 0.48. At all times of reaction beyond 4 hours (the onset of the acceleration period for the sample with w/b = 0.44), significant differences in the cumulative heat of reaction are observed as a function of the water content, so that higher reaction heats are observed at all testing times for pastes with w/b = 0.44, followed by pastes with a w/b ratio of 0.48, and the paste with w/b = 0.40 showing the lowest heat release. This is particularly notable when considering that the heat release data are normalised to the total paste mass, meaning that the heat release per mass of slag in the mixes is actually much lower for the paste with the lowest water content, indicating a much lower degree of reaction in this system. The w/b 0.44 sample still shows a higher maximum heat release rate and a higher reaction heat than the w/b 0.48 mix when these data are compared on a basis of slag mass, indicating this effect must be associated with a chemical one.

In Portland cement (PC), it has been identified that the water/cement ratio influences the kinetics of reaction (Lin and Meyer, 2009), and determines the degree of hydration at early age, so that higher or lower hydration rates are identified as the content of water increases, depending on the content of C₃A and C₂S in the clinker. This is consistent with the fact that hardening of Portland cement is a hydration-led reaction mechanism, unlike that of an alkali-activated slag binder (Lecomte et al., 2006). Additionally, the self-desiccation effects which take place in Portland cement are important at low water content, as not all clinker phases will hydrate similarly at different internal relative humidities. For instance, alite can stop hydrating relative humidities below 80% (Flatt et al., 2011), which has been associated with changes in the water activity at

negative capillary pressures, as hydration proceeds. The possible self-desiccation effects in alkaliactivated binders are not yet well understood, but the fact that the reaction products of alkaliactivation generally seem to have less strong water binding than those in Portland cement systems, may indicate that the degree of self-desiccation would be limited, reducing the impact of this phenomenon on the rate of reaction at lower w/b ratios in these binders.

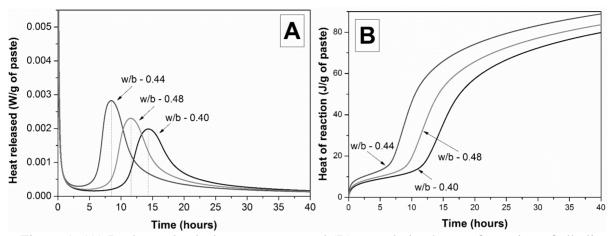


Figure 1. (A) Isothermal calorimetry curves and (B) cumulative heats of reaction of alkali metasilicate activated slag binders, as a function of the water content

Dissolution rates of PC clinker components in concentrated aqueous solutions representing a fresh paste environment do not follow a smooth relationship with respect to the saturation state of the solution, as different mechanisms of dissolution can become rate-controlling depending on the saturation state of the solution (Bullard et al., 2011). However, in PC the timing of the onset of the acceleration period depends on the availability of enough regions for nucleation and growth of calcium silicate hydrate (C-S-H) to give an appreciable hydration rate that can be detectable via isothermal calorimetry. Solid-state nuclear magnetic resonance (NMR) results have indicated (Bellmann et al., 2010) that the polymerisation of silicate species may be an important mechanism in the transition to nucleation and growth kinetics, so that the formation of dimers in C-S-H products has been associated with the onset of the acceleration period. As reaction proceeds, the deceleration period commences, triggered by factors which are still the subject of active research but possibly including the consumption of small particles leaving only large particles available to react, a lack of space, and/or a lack of water in the system (Bullard et al., 2011).

The results obtained in alkali-activated slag pastes differ from what has been previously discussed for Portland cement, and also do not appear to be controlled simply by the chemistry (composition and concentration) of the activating solution. This might be a combined consequence of the effect of the concentration of alkalis in determining the polymerisation of the reaction products formed, as suggested by Ruiz-Santaquiteria et al. (Ruiz-Santaquiteria et al., 2012), and in the kinetics of nucleation and growth of C-S-H type phases and other binder products in the alkali-activated systems. In this study it was identified that alkali-activated slag binders formulated with the lowest content of water (w/b 0.40) show the onset of the acceleration peak at a later point in time than is observed in pastes with higher w/b ratios. This might be a consequence of a significant increase in the alkalinity of the pore solution of the fresh paste hindering initial dissolution of calcium and delaying the formation of reaction products. At high

water contents (w/b = 0.48) the acceleration period begins sooner, which might indicate that the less alkaline conditions reached in this system promote the faster formation of reaction products, either as a consequence of a change in the concentration of the alkalis and the silicate in the pore solution, or related to the increased space available for nucleation and growth of reaction products. The fastest reaction of the slag was identified when using a w/b ratio of 0.44, indicating that this amount of activating solution is sufficient to promote both dissolution of the slag and nucleation and growth of reaction products, at early times of reaction.

3.2. X-ray diffraction.

In the alkali-activated slag binders, independent of the water content in the mix, the main reaction product identified by XRD (Figure 2) is an aluminium-substituted calcium silicate hydrate (C-S-H) phase (Powder Diffraction File, PDF, #045-1480) resembling a disordered form of tobermorite-11Å. Additionally, layered double hydroxides in the hydrotalcite group (similar to Mg₆Al₂CO₃(OH)₁₆·4H₂O, PDF#014-0191, but potentially with variations in Mg/Al and CO₃²-/OH⁻ ratios) were observed. Hydrotalcite is one of the main reaction products in many alkaliactivated slag pastes, when sufficient MgO content is available in the slag (Bernal et al., 2014), independent of the activator used (Ben Haha et al., 2011, Escalante-Garcia et al., 2003, Fernández-Jiménez et al., 2003). The calcium carbonate (CaCO₃) polymorphs calcite (PDF #005-0586), vaterite (PDF #002-0261) and aragonite (PDF #04-013-9616) are also identified. Carbonate formation in these specimens is associated with superficial carbonation of the samples during handling, crushing and/or analysis.

The main differences in the diffractograms in Figure 2, as a function of the water content and time of curing, are identified in the breadth and intensity of the peak at 11.3° 20 associated with the main reflection of a hydrotalcite type phase, and the peak at 29.4° 20 assigned to the main reflection of the C-S-H product and calcite. Both of these peaks become more intense with extended curing, but less intense and broader with the addition of more water to the mix. It is worth noting that the secondary reflection of calcite (39.4°, 43.2°, 47.5°, 48.5° 20) do not significantly vary over the time of curing, or as a function of water content. Therefore, any changes in the peak at 29.5° 20 can be mainly associated with structural changes of the C-S-H. The sharpening and intensification of this peak, as a function of time in each mix, is attributed to an increased degree of structural ordering of the C-S-H type product as the reaction progresses, and particularly at advanced times of reaction. The mix with the highest water content (w/b = 0.48) shows a much less intense peak in this region, which could either reflect a lower degree of structural ordering in the C-S-H, and/or a lower extent of formation of this phase, than in the other systems studied.

The calorimetry data in Figure 1, showed a degree of heat release which is only slightly lower (<20% difference) for the binder with a w/b = 0.48 than the mixes with w/b = 0.40 or 0.44, whereas the intensities of the C-S-H peaks for the different mixes in Figure 2 differ significantly (considering also the differences in intensity due to the varying calcite content). This demonstrates that there must be differences in the structural ordering of C-S-H, as well as differences in the kinetics of reaction of alkali-activated slag binders, when modifying the water content in the mix.

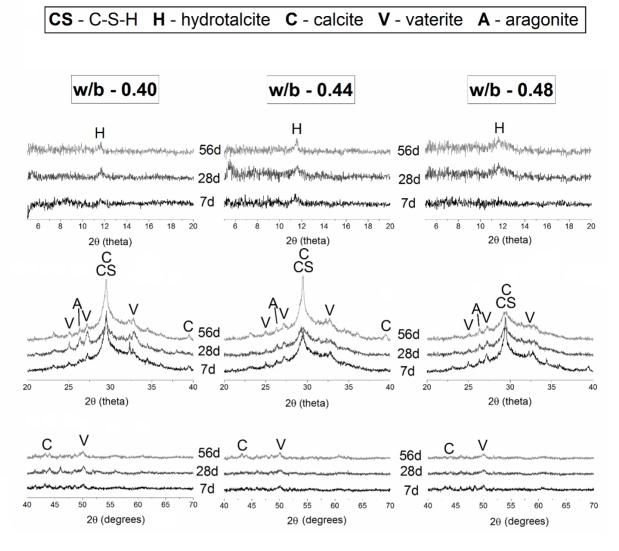


Figure 2. X-ray diffractograms of alkali metasilicate activated slag binders formulated with w/b ratios 0.40, 0.44 and 0.48.

3.3. Thermogravimetry

The mass loss of the alkali-activated slag pastes (Figure 3) takes place predominantly below 300°C, independent of the time of curing and the water content. This is assigned to the release of the molecular water remaining in the pore structure of the material. The shoulder identified around 170°C corresponds to the thermal dehydration of the hydrotalcite [33, 34], which was identified by XRD (Figure 2). The progressive but notable mass loss in the region 250-350°C is assigned to dehydration of other hydrous calcium aluminate phases which are known to decompose across this temperature range [36]. The dehydration of the C-S-H type gel in these binders is then identified as a progressive mass loss below 380°C [14, 37]. Mass loss between 400°C and 700°C corresponds to the thermal decomposition of calcite [14], along with the thermal decomposition of the minor carbonate phases vaterite and aragonite [40], as identified by XRD. Pastes formulated with a higher w/b ratio (Figure 3B) showed higher mass loss at temperatures below 250°C, consistent with a higher content of free water in the sample. However, at advanced times of curing, the mass loss in samples formulated with w/b = 0.48 is

significantly higher than in pastes with w/b = 0.40, which might suggest the formation of a larger quantity of hydrated products in pastes with higher water contents as reaction progresses. This is somehow consistent with the calorimetry results (Figure 1), indicating a faster reaction of the samples with w/b=0.48 than those formulated with a w/b=0.40.

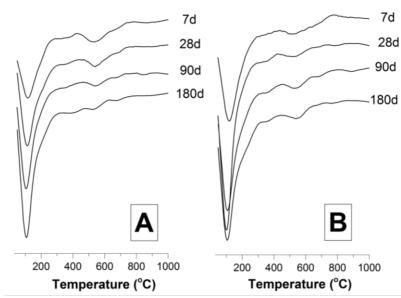


Figure 3. Differential thermograms (mass loss downwards) of alkali-activated slag pastes formulated with w/b ratios of (A) 0.40 and (B) 0.48, as a function of the time of curing.

3.4. Scanning electron microscopy.

Selected backscattered electron (BSE) micrographs of the alkali-activated slag pastes are shown in Figure 4. These micrographs show that all of the materials tested develop a cohesive and relatively homogeneous continuous matrix, in agreement with the formation of space-filling reaction products such as C-(A)-S-H type gel (main grey region), as identified by X-ray diffraction (Figure 2). The large angular particles (light grey) embedded in the matrix correspond to unreacted slag. As the water content of the binder changes, differences in the greyscale intensity (related to the mass density of the material) are observed, so a darker grey colour is observed in specimens formulated with higher water content. In cementitious materials this is attributed either to changes in the chemistry of the reaction products, where lower contents of Ca lead to darker colours as this is the heaviest element among those comprising the gel, or to changes in bulk density (Ben Haha et al., 2011, Zhang et al., 2002, Kjellsen, 1996, Famy et al., 2002), so that darker colours are related to more porous materials.

In alkali-activated slag binders formation two identifiable gel phases in the binder, corresponding to the 'inner' and 'outer' C-A-S-H type gels, are typically identified (Ben Haha et al., 2011, Bernal et al., 2013, San Nicolas et al., 2014). The inner products are observed in the areas immediately surrounding unreacted slag particles, which have a slightly lighter grey colour than the main binding phase, associated with a higher Ca/Si ratio than the outer type gel formed further away from the slag particles in these systems (Bernal et al., 2013, Brough and Atkinson, 2002); a material with higher w/b ratio would be expected to show a greater predominance of outer product type gel as a result of the additional free space available. In a recent study carried out by the authors (San Nicolas et al., 2014), only minor differences in the Ca/Si ratios of the

inner and outer products were observed in alkali-activated slag concretes formulated with varying w/b ratios (San Nicolas et al., 2014), and therefore changes in the greyscale intensity of the specimens examined in this study are most likely to be associated with changes in the bulk density (and thus porosity) of the binding phases forming in these systems.

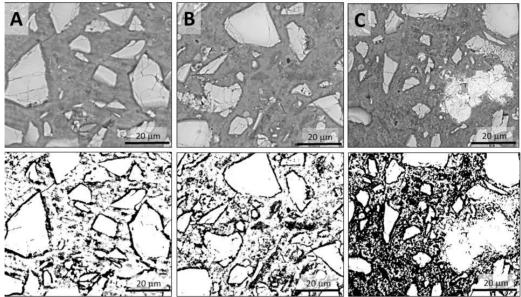


Figure 4. Backscattered electron images (top) of alkali metasilicate activated slag binders after 56 days of curing, formulated with w/b ratios of (A) 0.40, (B) 0.44 and (C) 0.48. Beneath each image, the results of its segmentation of the images into solid (white) and pore (black) regions using a simple threshold (fixed at the same value for all images) are also presented.

For identification of any differences in porosity across the binders produced, segmentation of the BSE images was carried out. This procedure involved the selection of a threshold value allowing discrimination between pore space and binder (solid) phases. The threshold selection was based on the line shape of the image histograms, which show peaks of higher and lower greyscale values, where the lower greyscale pixels are assigned to internal void space (Wong et al., 2006, Scrivener, 2004). In the segmented images (Figure 4) it is possible to identify a higher fraction of porous areas as the water/ binder ratio of the binder increases, consistent with what would be expected in Portland cement materials.

3.5. Compressive strength.

Compressive strength results for the mortars produced are shown in Figure 5. After 7 days of curing, the strength is lower in samples formulated with w/b = 0.44 and 0.48, consistent with the increased porosity identified in the binders with higher water contents. However, as reaction progresses the compressive strengths of the mortars with w/b = 0.40 and 0.44 reach comparable values, so that at advanced times of curing (56 days) these mortars exhibit similar values of strength, both around 60 MPa. The increase in the content of water in the mortars also modifies the compressive strength development of the samples, so that mortars with the highest w/b ratio tested, 0.48, do not gain significant strength between 7 and 56 days of curing, unlike the increasing trend in strength observed in specimens produced with lower water contents.

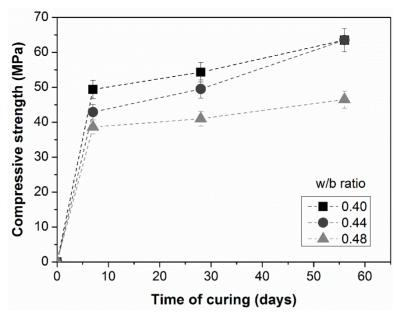


Figure 5. Compressive strength development of alkali metasilicate activated slag mortars, as a function of the water content

Despite the slightly reduced degree of reaction identified in samples formulated with w/b 0.40 compared with binders dosed with w/b 0.44 (Figure 1), the strength and microscopy data indicate that there is a coupled, but possibly indirect, relationship between structural development of the binders and the macroscopic properties of alkali-activated materials.

4. CONCLUSIONS

The water content of alkali silicate-activated slag cements has a significant effect on the kinetics of reaction and the structure of the reaction products formed, so that more rapid reaction is achieved in pastes formulated with a w/b ratio of 0.44 compared to pastes with w/b = 0.40 or 0.48. The crystallinity of the reaction products is also reduced as the water content in the mix increases. There does not seem to be a direct correlation between the mechanical strength development and the kinetics of reaction of these cements, as a function of w/b ratio. However, as water content increases beyond 0.44 in the mixes studied here, it is evident that there is a negative effect of high levels of water addition, which delays the precipitation of reaction products and hinders the compressive strength gain of the material during the time of curing. These results elucidate that modifying the water content of alkali-activated materials will have a coupled effect due to the variations in both the alkalinity of the activating solution and the microstructure developed in the material, and therefore the kinetics of reaction, the crystallinity of the reaction products, and porosity, which modifies the evolution of mechanical performance as a function of time. Special attention therefore needs to be given when modifying water contents to adjust workability properties of these binders, as the influence of water addition on the hardened-state properties is not always directly predictable.

5. ACKNOWLEDGEMENTS

This work has been funded by the Australian Research Council, through a Linkage Project cosponsored by Zeobond Pty Ltd, including partial funding through the Particulate Fluids Processing Centre. JLP and SAB received funding from the European Research Council under the European Union's Seventh Framework Programme (FP/2007-2013) / ERC Grant Agreement no. 335928 (GeopolyConc).

6. REFERENCES

Bellmann F., Damidot, D., Möser, B., Skibsted, J. (2010), *Improved evidence for the existence of an intermediate phase during hydration of tricalcium silicate*, Cement and Concrete Research 40, pp. 875-884.

Ben Haha M., Le Saout, G., Winnefeld, F., Lothenbach, B. (2011), *Influence of activator type on hydration kinetics*, *hydrate assemblage and microstructural development of alkali activated blast-furnace slags*, Cement and Concrete Research 41, pp. 301-310.

Bernal S. A. & Provis, J. L. (2014), *Durability of alkali-activated materials: progress and perspectives*, Journal of the American Ceramic Society 97, pp. 997-1008.

Bernal S. A., Provis, J. L., Rose, V., Mejía De Gutiérrez, R. (2013), *High-resolution X-ray diffraction and fluorescence microscopy characterization of alkali-activated slag-metakaolin binders*, Journal of the American Ceramic Society 96 pp. 1951-1957.

Bernal S. A., San Nicolas, R., Myers, R. J., Mejía De Gutiérrez, R., Puertas, F., Van Deventer, J. S. J., Provis, J. L. (2014), *MgO content of slag controls phase evolution and structural changes induced by accelerated carbonation in alkali-activated binders*, Cement and Concrete Research 57, pp. 33-43.

Brough A. R. & Atkinson, A. (2002), *Sodium silicate-based, alkali-activated slag mortars: Part I. Strength, hydration and microstructure*, Cement and Concrete Research 32, pp. 865-879.

Bullard J. W., Jennings, H. M., Livingston, R. A., Nonat, A., Scherer, G. W., Schweitzer, J. S., Scrivener, K., Thomas, J. J. (2011), *Mechanisms of cement hydration*, Cement and Concrete Research 41, pp. 1208-1223.

Escalante-Garcia J., Fuentes, A. F., Gorokhovsky, A., Fraire-Luna, P. E., Mendoza-Suarez, G. (2003), *Hydration products and reactivity of blast-furnace slag activated by various alkalis.*, Journal of the American Ceramic Society 86, pp. 2148-2153.

Famy C., Scrivener, K. L., Crumbie, A. K. (2002), What causes differences of C-S-H gel grey levels in backscattered electron images?, Cement and Concrete Research 32, pp. 1465-1471.

Fernández-Jiménez A. & Puertas, F. (1997), *Alkali-activated slag cements: Kinetic studies*, Cement and Concrete Research 27, pp. 359-368.

Fernández-Jiménez A., Puertas, F., Sobrados, I., Sanz, J. (2003), *Structure of calcium silicate hydrates formed in alkaline-activated slag: Influence of the type of alkaline activator*, Journal of the American Ceramic Society 86, pp. 1389-1394.

Flatt R. J., Scherer, G. W., Bullard, J. W. (2011), Why alite stops hydrating below 80% relative humidity, Cement and Concrete Research 41, pp. 987-992.

Ismail I., Provis, J. L., Van Deventer, J. S. J., Hamdan, S. The effect of water content on compressive strength of geopolymer mortars. AES-ATEMA' 2011 International Conference on Advances and Trends in Engineering Materials and their Applications, 4-8 Jul 2011 Milan, Italy. CD-ROM proceedings.

- Kjellsen K. O. (1996), *Heat curing and post-heat curing regimes of high-performance concrete: Influence on microstructure and C-S-H composition*, Cement and Concrete Research 26, pp. 295-307
- Lecomte I., Henrist, C., Liégeois, M., Maseri, F., Rulmont, A., Cloots, R. (2006), (*Micro*)-structural comparison between geopolymers, alkali-activated slag cement and Portland cement, Journal of the European Ceramic Society 26, pp. 3789-3797.
- Lin F. & Meyer, C. (2009), Hydration kinetics modeling of Portland cement considering the effects of curing temperature and applied pressure, Cement and Concrete Research 39, pp. 255-265.
- Provis J. L. (2014), Geopolymers and other alkali activated materials: why, how, and what?, Materials and Structures 47, pp. 11-25.
- Provis J. L. & Bernal, S. A. (2014), *Geopolymers and related alkali-activated materials*, Annual Reviews of Materials Research 44, pp. 299-327.
- Provis J. L. & Van Deventer, J. S. 2014. *Alkali Activated Materials: State-of-the-art Report, RILEM TC 224-AAM*, Springer Dordrecht.
- Provis J. L. & Van Deventer, J. S. J. (2007), *Geopolymerisation kinetics*. 2. Reaction kinetic modelling, Chemical Engineering Science 62, pp. 2318-2329.
- Ruiz-Santaquiteria C., Skibsted, J., Fernández-Jiménez, A., Palomo, A. (2012), *Alkaline solution/binder ratio as a determining factor in the alkaline activation of aluminosilicates*, Cement and Concrete Research 42, pp. 1242-1251.
- San Nicolas R., Bernal, S. A., Mejía De Gutiérrez, R., Van Deventer, J. S. J., Provis, J. L. (2014), *Distinctive microstructural features of aged sodium silicate-activated slag concretes*, Cement and Concrete Research 65, pp. 41-51.
- Scrivener K. L. (2004), *Backscattered electron imaging of cementitious microstructures:* understanding and quantification, Cement and Concrete Composites 26, pp. 935-945.
- Shi C. 1997. Early hydration and microstructure development of alkali-activated slag cement pastes. *Proceedings of the 10th International Congress on the Chemistry of Cement*. Gothenburg, Sweden.
- Shi C., Fernández-Jiménez, A., Palomo, A. (2011), *New cements for the 21st century: The pursuit of an alternative to Portland cement*, Cement and Concrete Research 41, pp. 750-763.
- Wang S.-D., Scrivener, K. L., Pratt, P. L. (1994), Factors affecting the strength of alkaliactivated slag, Cement and Concrete Research 24, pp. 1033-1043.
- Wong H. S., Head, M. K., Buenfeld, N. R. (2006), *Pore segmentation of cement-based materials from backscattered electron images*, Cement and Concrete Research 36, pp. 1083-1090.
- Zhang Z., Olek, J., Diamond, S. (2002), Studies on delayed ettringite formation in heat-cured mortars: II. Characteristics of cement that may be susceptible to DEF, Cement and Concrete Research 32, pp. 1737-1742.